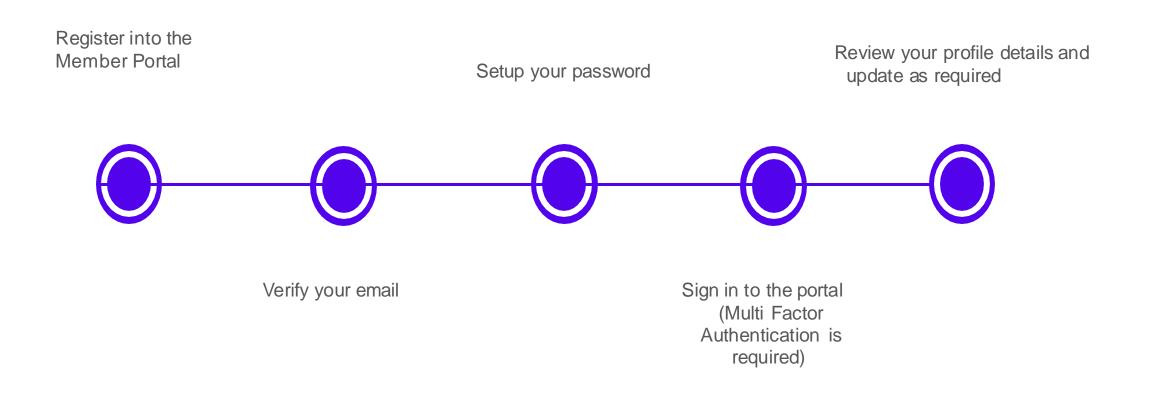
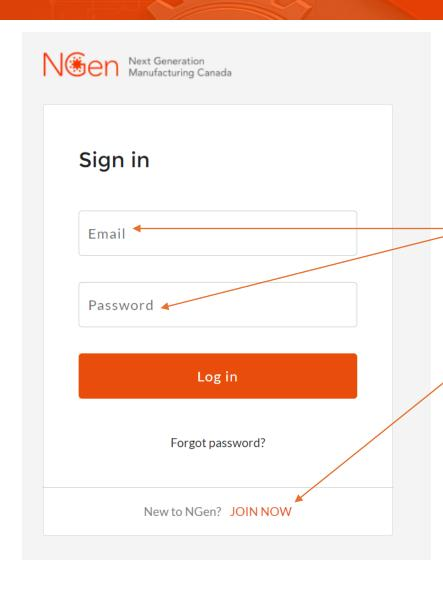
# NGen Member Registration Process



## Register in the Member Portal



# Sign In or Join Now



## Existing Members


• If you are already a member please login using your email and password.

### New Members:


• Click JOIN NOW to begin.

## Organization vs Individual

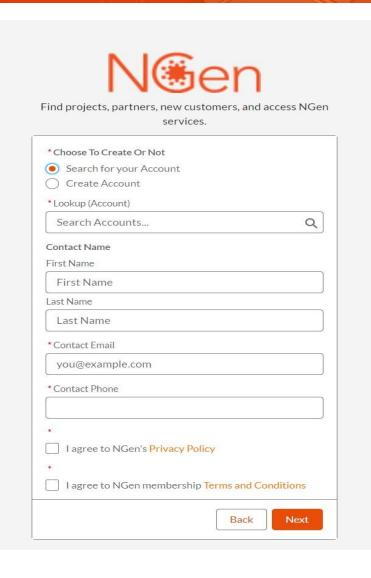
To register as an **Organization**, you are joining as an employee of a company that is an existing member or will become a new member of the community.




To register as an <u>Individual</u>, you are joining as a professional, applied researcher, industry expert, or student who is seeking opportunities in advanced manufacturing.



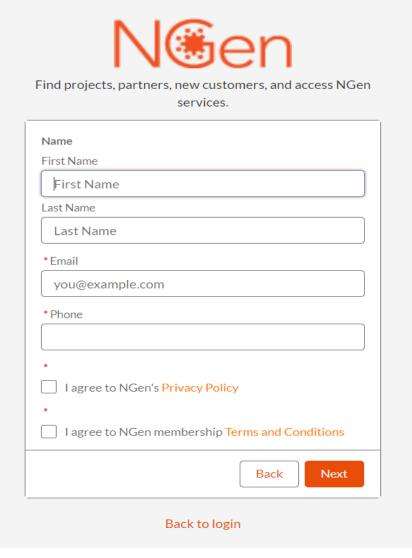
## Organizations




- If your Organization is already a member of NGen, you may find your Organization Record is available for you to select.
- Search for your organization before creating another record.
- Once complete you will receive a verification email with a link to set your password.
- We ask for additional information and request that you read and agree to our Privacy Policy and Membership Terms and Conditions.



### Individuals



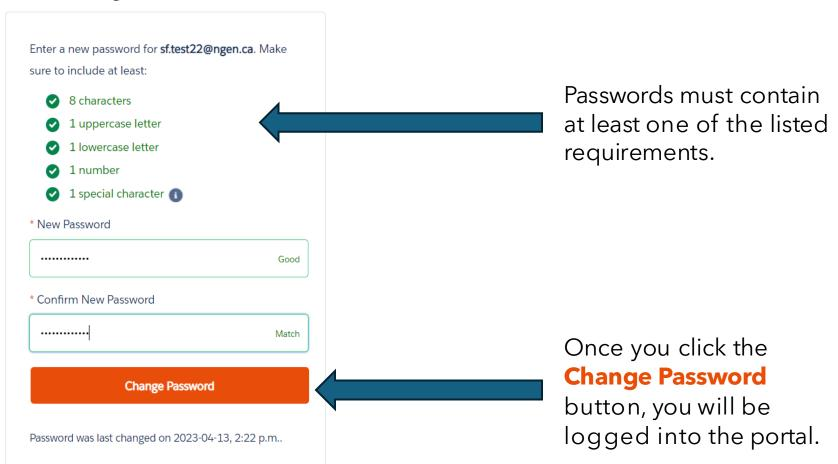
- We ask for additional information and request that you read and agree to our Privacy Policy and Membership Terms and Conditions.
- Once complete you will receive a verification
- email with a link to set your password.



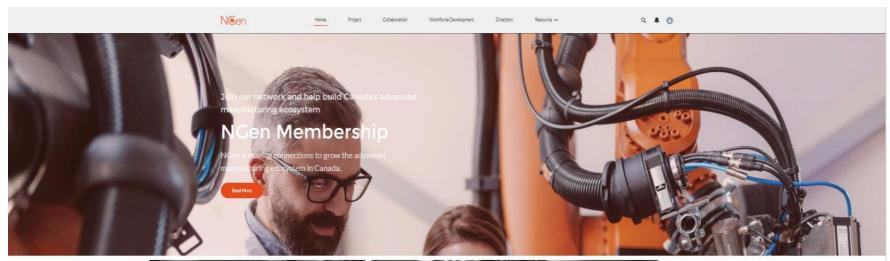
## Change Your Password



#### Change Your Password



## Welcome





Welcome! You are now a registered member of NGen's community.

## Multi-Factor Authentication

- We care about your privacy and have implemented multi-factor authentication to help keep your data secure.
- You will be asked to either download the Salesforce Authentication mobile app or "Choose Another Verification Method" and use an app of your choice.



#### Connect Salesforce Authenticator

For security reasons, you have to connect Salesforce Authenticator to your account. The app sends a notification when we need to verify your identity, and you verify with just a tap. You can also enable location services to have the app verify you automatically from trusted locations. The app provides codes to use as an alternate verification method.

1. Download Salesforce Authenticator from the App Store or Google Play and install it on your mobile device.

2. Open the app and tap to add your account.

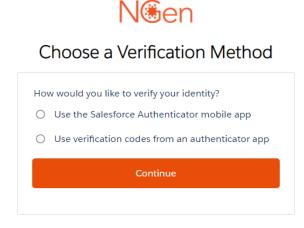
3. The app shows you a unique two-word phrase. Enter the phrase below.

Two-Word Phrase

Cancel

Connect

Choose Another Verification Method





#### Verify Your Identity

verific	ation Code
	name: sf.test104@ngen.ca
	ne authenticator app on your mobile device to ate a verification code.
your ident	e trying to <b>Log In to NGen Connects.</b> To make su Salesforce account is secure, we have to verify yo ity.